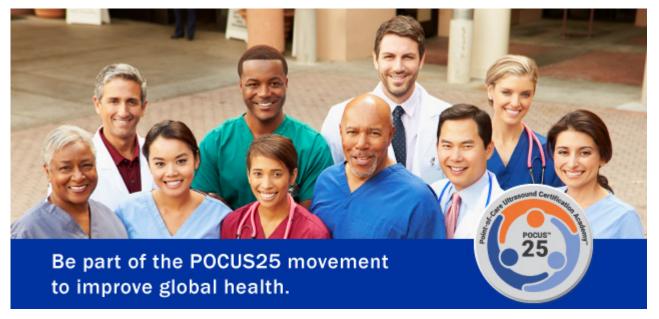


POCUS Post

June 18, 2020



Make Your Voice Heard!

Have you taken the POCUS25 survey yet? POCUS25 is a community-led research study designed to bring scientific validity and evidence-based practice to help define the point-of-care ultrasound movement. With your help, we can define the standards and refine this list into a roadmap for the future of POCUS in healthcare.

Through the POCUS25 survey, we hope to...

- 1. facilitate a global standard for POCUS to ensure proficient use,
- 2. bring clarity to the scope of the core practices globally,
- 3. provide guidance for education and training, and
- 4. improve global health through better access to ultrasound practices.

Let your voice be heard! Take the 10-minute POCUS25 survey and contribute to the POCUS community today!

Know other colleagues using POCUS? Forward our POCUS Post Newsletter and ask them to complete the survey.

Start Survey



Video: POCUS Tip of the Month

In this 1-minute video POCUS tip, learn how to perform a **Venous Compression Test for DVT**.

Want to catch the latest video tip when it is released? *Subscribe to our Youtube and turn on notifications!*



POCUS Lower Extremity DVT Certificate


This certificate consists of online cases to assess your knowledge in identifying anatomical features, views, sonographic and diagnostic findings, and potential diagnoses including:

- Common femoral DVT
- Great saphenous vein thrombosis

Learn More

• Popliteal DVT


View More



FOCUS on POCUS Podcast

Improving Global Health Through POCUS25 with Victor Rao, MD.

Dr. Victor Rao is a radiologist and POCUS pioneer who first introduced POCUS to future medical professionals at the University of South Carolina School of Medicine (USCSOM).



C.L.U.E. Exam Infographic

Bruce J. Kimura, MD, FACC states:

- The ultrasound physical provides formative data.
- Use one transducer with a cardiac preset throughout.
- The exam takes one minute to complete but is expandable.

Explore Podcasts

View More



Join us for an upcoming webinar!

LIVE POCUS Mentoring on June 24th, 2020 at 7:30PM Eastern Time

This webinar is focused on answering POCUS questions for the community! The Q&A session is open to everyone, regardless of where you are in your healthcare career.

Democratizing POCUS

Education with Bernard E. Bulwer, MD, FASE, July 21st at 2:00PM EST.

This webinar will discuss how to add POCUS to traditional healthcare curricula.

Register Today



INDUSTRY NEWS

<u>Social determinants of health</u>. 2020. World Health Organization.

Kiamanesh O, Harper L, Wiskar K, et al. <u>Lung</u> <u>ultrasound for cardiologists in the time of COVID-</u> <u>19</u> [published online ahead of print, 2020 May 13]. *Can J Cardiol*. doi:10.1016/j.cjca.2020.05.008

<u>Ultrasound systems market to outpace other</u> <u>imaging modalities for COVID-19 diagnostics</u>. June 5, 2020. Imaging Technology News.

Moore S, Gardiner E. (2020). <u>Point of care and</u> <u>intensive care lung ultrasound: A reference guide</u> <u>for practitioners during COVID-19</u>. *Radiography (Lond).* doi:10.1016/j.radi.2020.04.005

POCUS@inteleos.org | POCUS.org Copyright © 2020 Alliance for Physician Certification & Advancement. All rights reserved.

Please click here to manage your email preferences or unsubscribe.

1401 Rockville Pike, Suite 600, Rockville, MD 20852